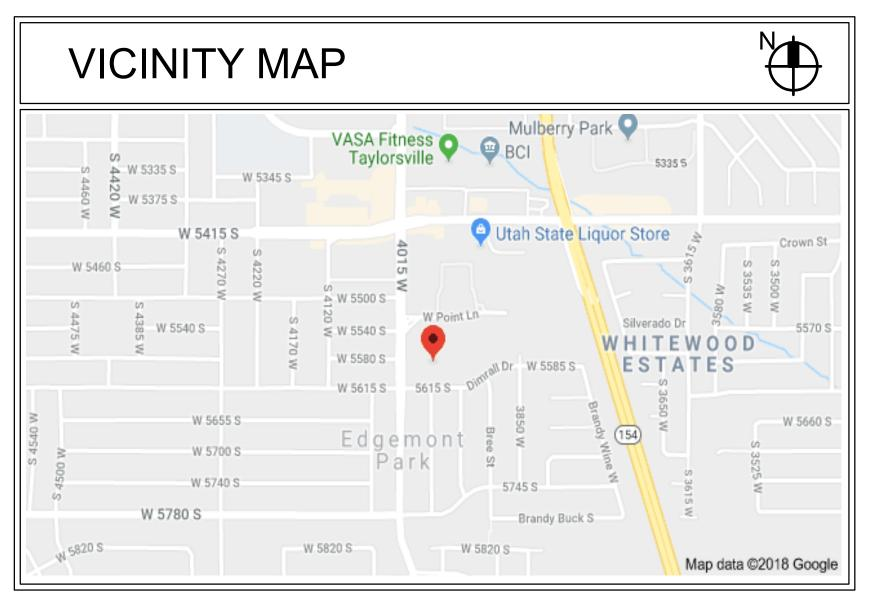
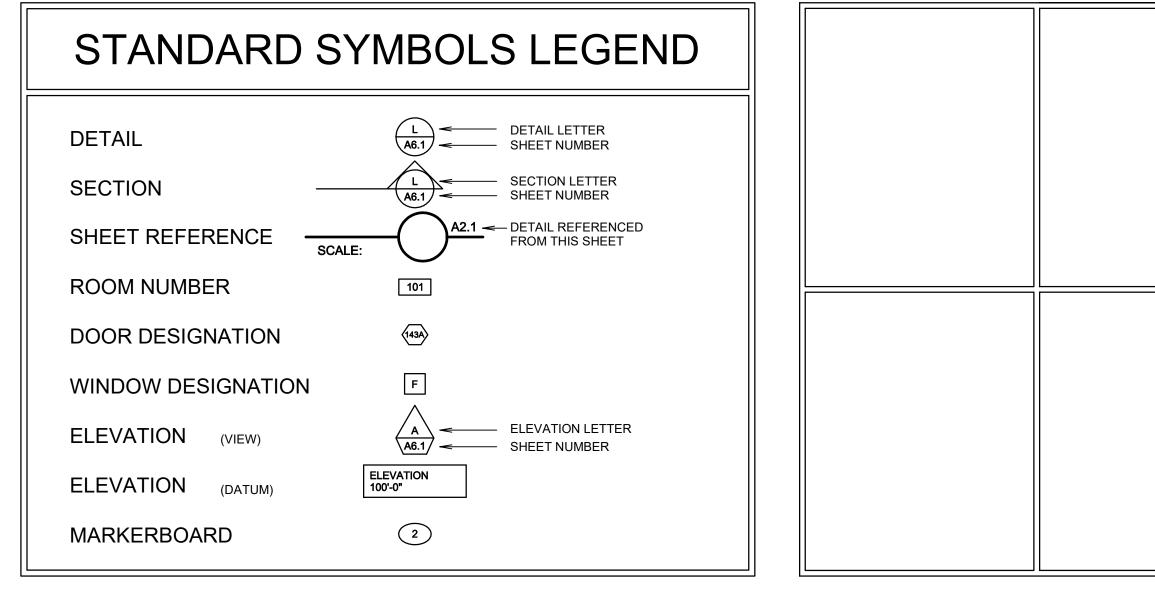

# WESTWOOD HEIGHTS 1, 2 KEARNS UTAH STAKE

SITE: 3976 WEST DIMRALL DRIVE, KEARNS, UT 84129
THE CHURCH OF JESUS CHRIST OF LATTER-DAY SAINTS
PROJECT NUMBER: 5170249-18-01-01



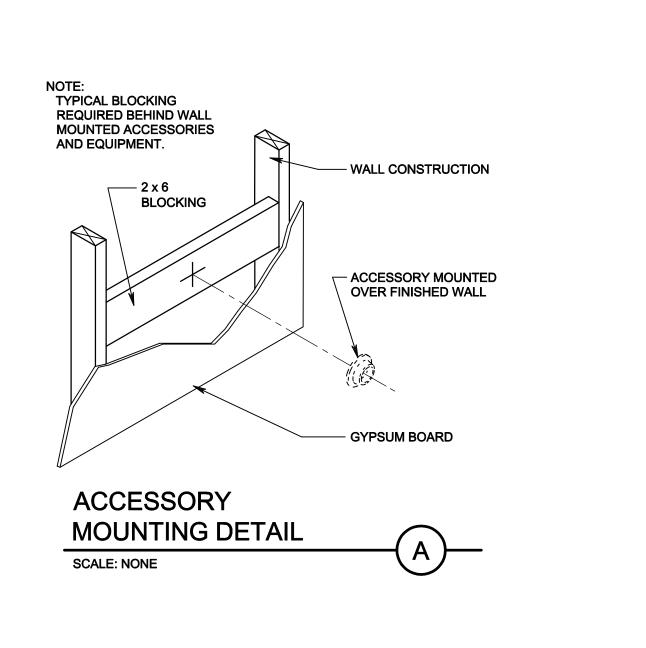


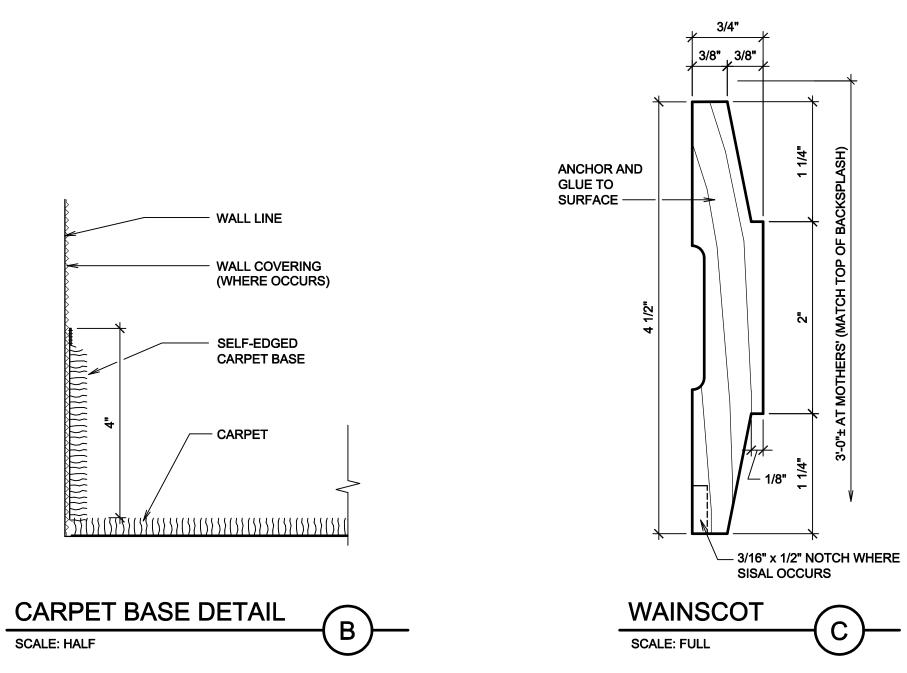


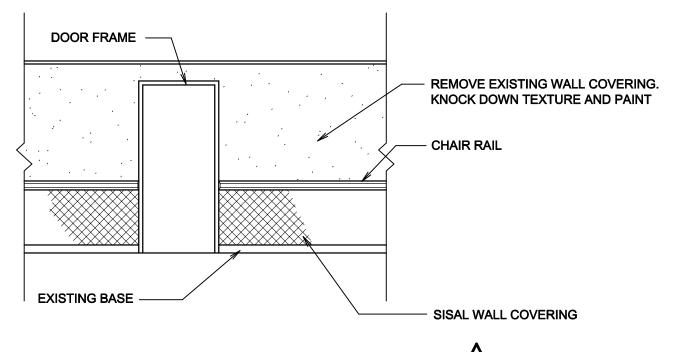
DRAWING INDEX				THE CHURCH OF LATTER-DAY SA
SHEET NUMBER	SHEET TITLE	SHEET NUMBER	SHEET TITLE	PROJEC S C
	GENERAL		STRUCTURAL	THE SU
G001	COVER SHEET AND INDEX			THE JESU
				<b>  </b>
				<b> </b>
				PROJECT NUMBER:
				5170249-18-01-01
				DATE: April 3, 2018
				PROPERTY NUMBER: 5170249
				DRAWN BY: CHECKED:
				BRAWN BT. CHECKED.
				SHEET TITLE:
				COVER AND
				INDEX SHEET
				<b>—</b>
				SHEET:
				G001

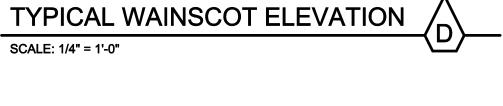
### Floor plan for reference only - Not to scale 41-4" Area of work 4" CONC. SLAB ON 4" GRAVEL BASE TYPICAL VERTICAL P.R.V. SEE SHEET P-1 STOR. 121 ROOM 125 SEE NOTE 9 WAINSCOT SEE NOTE 11 FOR ENLARGED RESTROOM PLANS SEE SHEET A/20 FOR ENLARGED ROSTRUM PLAN SEE SHEET A-17 -SEE NOTE 10-7 PLAN - SEE SHEET A-20 DANEL 'M' ' FOR ENLARGED PLAN SEE SHEET A-24 FOR ENLARGED ~4" CONC. SLAB PLAN - SEE SHEET A-23 ON 4" GRAVEL BASE TYPICAL , r+2'-0" <sub>10'-4"</sub> 15'-6" 56'-4" 180'-0" SCALE: 1/8" = 1'-0" GENERAL NOTES WALL TYPES SCHEDULE INTERIOR WALL LEGEND 12. FOR LOCATION AND FRAMING OF RETURN AIR DUCTS IN WALLS - SEE SHEET M-1 AND NOTE 14 ON SHEET S-4. DIMENSIONS ARE FROM CENTERLINE OF STUD OR FACE OF STUD AS INDICATED ON THE FLOCR PLAN. DESCRIPTION 2x4 FRAMING AT 16" O.C. - TYPICAL OF ALL WALLS UNLESS OTHERWISE NOTED SHEAR WALLS -2. EXTERIOR MASONRY WALLS PROTRUDE 1/2" BEYOND THE FOUNDATION WALL LINES. SEAL ALL ELECTRICAL AND MECHANICAL PENETRATIONS IN WALL ABOVE AND BELOW CEILING IN ROOMS 102, 103, 154 AND 155. W-2 2x6 FRAMING AT 16" O.C. SEE SHEET S-2. 13. FOR VAPOR RETARDER UNDER CONCRETE W-3 2x8 FRAMING AT 16" O.C. 3. SEE WALL TYPE SCHEDULE FOR WALL FRAMING NOTES. INSULATED WALL 14. BEVELED WALL PANEL, SEE DETAIL N/A-17. 8. FOR DETAILS OF CHALKBOARDS AND TACKBOARDS SEE SHEET A-11. W-4 1 3/4" x 5 1/2" LAMINATED VENEER LUMBER AT 16" O.C. 4. INTERIOR WALLS AND CEILING AROUND VESTIBULE 15. MASONRY ENCLOSURE WALL WITH GATE W-5 1 3/4" x 7 1/4" LAMINATED VENEER LUMBER AT 16" O.C. PROJECT NUMBER: INSULATED WALL WITH ONE ADDITIONAL LAYER OF SEE A,B,C/A-2 5170249-15060101 W-6 | 1 3/4" x 11 1/4" LAMINATED VENEER LUMBER AT 16" O.C. (EXTERIOR WALL) 5/8" GYPSUM BOARD ON PROVIDE SOLID BLOCKING IN THE WALLS AT ALL DOOR STOPS, CHALKBOARDS, TACKBOARDS, BULLETIN BOARDS, TOILET COMPARTMENTS, VANITY W-7 2x6 FRAMING AT 16" O.C. (EXTERIOR WALL) TYPICAL. ROOM SIDE OF WALL. April 3 2018 EXTEND GYPSUM BOARD 10. DIMMER SWITCH, SEE M/A-24 1 3/4" x 7 1/4" LAMINATED VENEER LUMBER AT 16" O.C. (EXTERIOR WALL) TYPICAL. ON BOTH SIDES OF WALL BRACKETS AND AT ALL OTHER EQUIPMENT AND ACCESSORY LOCATIONS. SEE C/A-11 (TYPICAL). PROPERTY NUMBER: FULL HEIGHT 2x6 FRAMING AT 16" O.C. WITH WALL SHEATHING BOTH SIDES. (SHEAR WALL) 5170249 11. SAFETY WAINSCOT, SEE E/A-25. DRAWN BY: CHECKED: Room

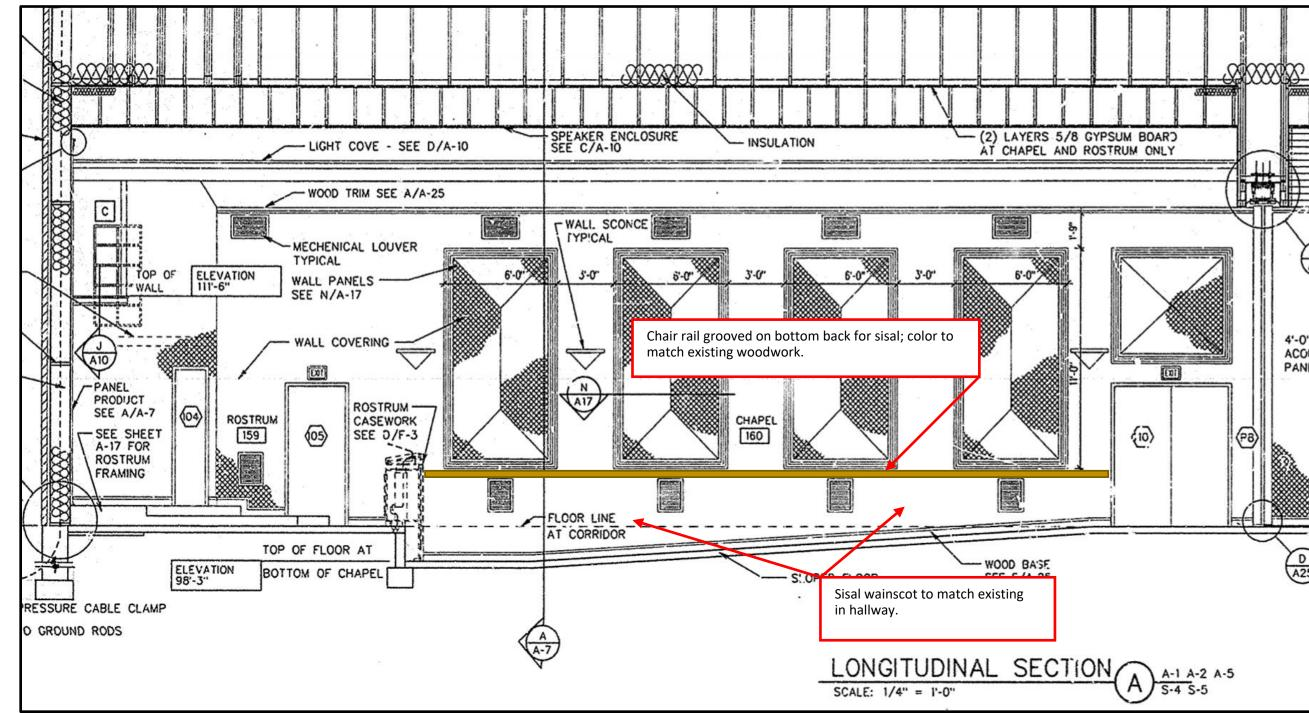
A101











## FINISH SCHEDULE BASE **ROOM NAME** MAIN FLOOR 160 CHAPEL W1,W2, GENERAL FINISH NOTES: 1. WHERE NO FINISHES ARE LISTED ON THIS SCHEDULE, EXISTING IS TO REMAIN. PATCH TO MATCH IF DISTURBED BY THIS NEW WORK.

- LIGHTLY SAND AND PAINT ALL EXISTING METAL DOOR FRAMES IN AREAS OF WORK (RESTROOMS,
- CORRIDORS, ETC.) PAINT ENTIRE FRAME. 3. PROTECT EXISTING FINISHES WHICH ARE TO REMAIN THROUGHOUT THE CONSTRUCTION PERIOD, INCLUDING
- CARPET, PEWS, ORGAN, PIANO, ROSTRUM, LIGHTS AND OTHER WORK.
- 4. REMOVE, STORE, PROTECT AND REINSTALL ALL EXISTING, ARTWORK, CLOCKS, COVER PLATES, GRILLES, ELECTRICAL AND FIRE ALARM DEVICES, DRAPES AND RODS AND OTHER WALL-MOUNTED WORK TO ACCOMMODATE NEW WALL COVERINGS, PAINTING, ETC.

### B BASE

EXISTING CARPET TO BE REINSTALLED

#### **WALLS**

W1 PAINT EXISTING GYPSUM BOARD

W2 PATCH EXISTING GYPSUM BOARD TO MATCH WHERE DISTURBED BY DEMOLITION WORK. (1) COAT KILZ COATING AT WALL AREAS WHERE WALL COVERING IS REMOVED. KNOCK DOWN TEXTURE (TO MATCH EXISTING CLASSROOM TEXTURE) AND PAINT.

#### GENERAL NOTES


- 1. PROTECT EXISTING FINISHES WHICH ARE TO REMAIN THROUGHOUT THE CONSTRUCTION PERIOD, INCLUDING CEILING TILE, HARDWOOD FLOORS, CASEWORK, WOOD TRIM AND OTHER WORK.
- 2. REMOVE, STORE, PROTECT AND REINSTALL ALL EXISTING VISUAL DISPLAY BOARDS, ARTWORK, CLOCKS, COVER PLATES, GRILLES, ELECTRICAL AND FIRE ALARM DEVICES, DRAPES AND RODS AND OTHER WALL-MOUNTED WORK TO ACCOMMODATE NEW WALL COVERINGS, PAINTING, ETC.

#### **KEYED NOTES**

PATCH EXISTING GYPSUM BOARD TO MATCH WHERE DISTURBED BY DEMOLITION WORK. (1) COAT KILZ COATING AT UPPER WALL AREA WHERE WALL COVERING IS REMOVED. KNOCK DOWN TEXTURE (TO MATCH EXISTING CLASSROOM TEXTURE) AND PAINT.

1 REMOVE EXISTING WALL COVERING ON ALL WALLS IN THE CHAPEL.

KEYED DEMOLITION NOTES



April 3, 2018 5170249

CHECKED: DRAWN BY:

**FINISH** SCHEDULE AND DETAILS

A601